

Finnish central government borrowing

April 2025

AA4 Aa1

Credit ratings

The government has solicited credit ratings from two agencies: Fitch Ratings and Moody's Ratings.

For long-term debt, they are

AA+ and Aa1

(negative, stable)



Finnish economy



Economic growth expected to gain speed this year

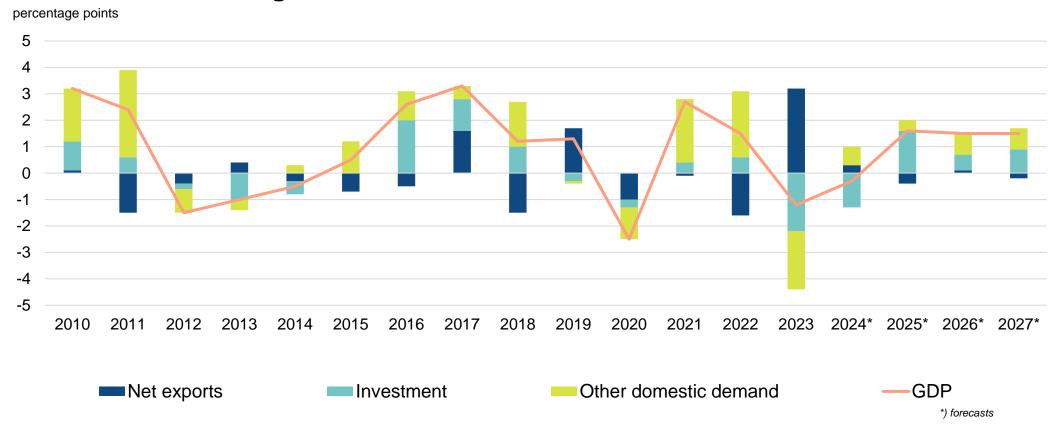
- Consumption and investments will accelerate growth as inflation slows down, interest rates fall, and real household income increases
- Falling interest rates particularly meaningful for Finland given the high proportion of variable-rate mortgages
- Growth in exports is picking up
- Turnaround in labour market expected during 2025 - employment growth will be supported by the Government's measures to boost labour supply and by higher immigration
- Despite deficits, debt ratio showing signs of stabilising by 2027

	2024*	2025*	2026*	2027*
GDP change, %	-0.2	1.6	1.5	1.5
Inflation, %	1.6	1.1	1.4	1.8
Current account, % of GDP	-0.1	-0.4	-0.3	-0.4
Private investment change, %	-8.1	5.3	4.2	4.8
Exports change, %	0.4	3.4	3.1	2.4
Unemployment rate, %	8.3	8.4	7.9	7.4
Public deficit, % of GDP	-4.2	-3.5	-2.9	-2.5
Public debt, % of GDP*	82.5	85.0	86.1	86.3



Consumption and investments to drive GDP growth from 2025

Contribution to GDP growth in Finland





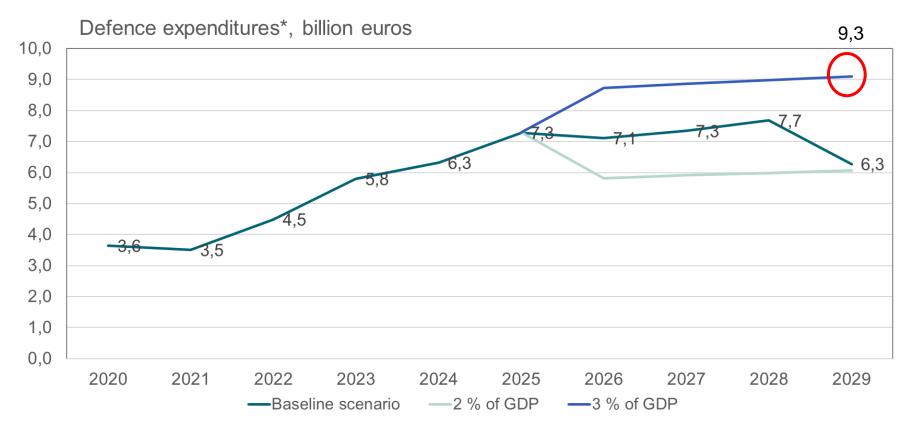
Inflation has slowed considerably, upward pressures on prices low

Consumer price indes and index of wage and salary earnings






Finland will increase defence spending to at least 3% of GDP by 2029



^{*} Defence expenditures are based on-budget figures. In addition to the defense administration budget, the estimate includes military pensions, part of the Border Guard's and crisis management expenses.

Source: Ministry of Finance





Government's fiscal policy target is to stabilise the general government debt ratio by 2027

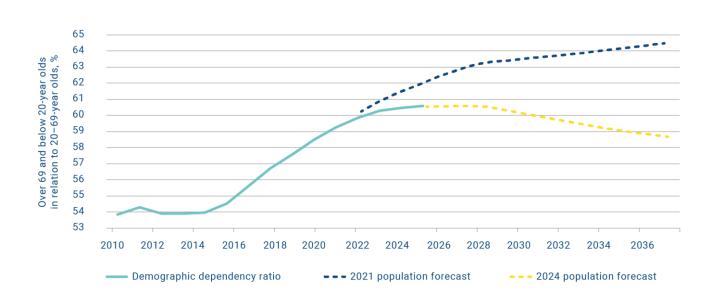
- Government committed to fiscal consolidation worth of **EUR 9bn** (EUR 6bn in government programme of 2023 + EUR 3bn of additional measures decided in spring 2024)
- Package consists of spending cuts (EUR 5.4bn), tax measures (EUR 1.6bn) and structural reforms (EUR 2bn) especially in labour market and social security
- This package is already in implementation, corrective measures possible in spring 2025 if needed

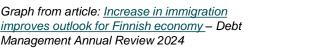


Key medium-term strenghts:

- Growth package that includes increased public R&D spending to meet total target of 4% of GDP by 2030 + other measures
- Labour market reforms, stronger-thanexpected growth of net immigration
- Dependency ratio to stabilize →
 Reduces costs related to an aging
 population and improves productivity
- Competitive wage levels → Maintaining strong export performance and encouraging investments and economic growth
- Strong commitment to a green transition supported by a high share of clean energy sources in the energy mix

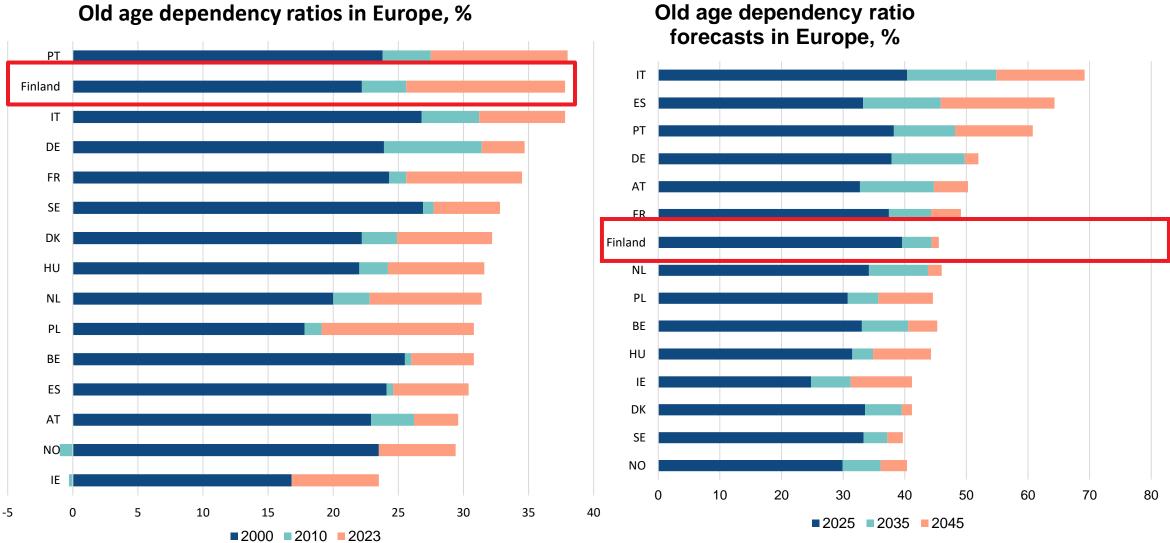
Dependency ratio Sources: Macrobond, Statistics Finland







Aging: Finland's relative position improving

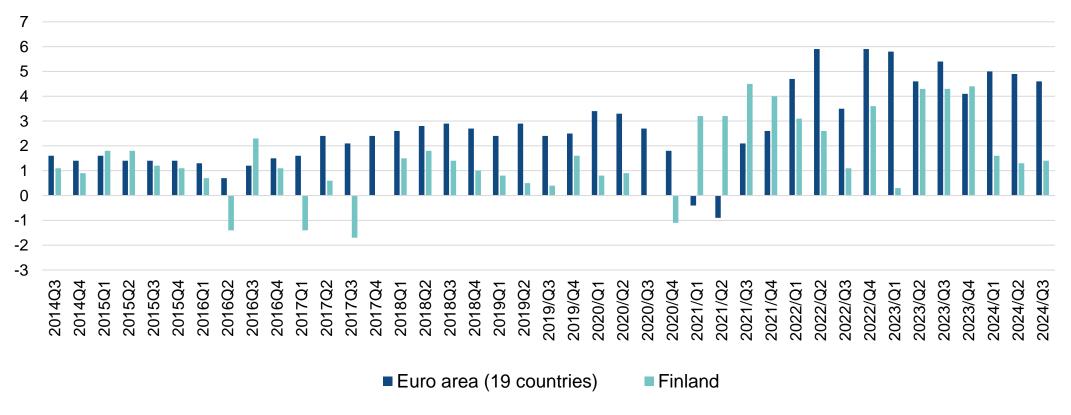




Labour costs competitiveness is in good shape

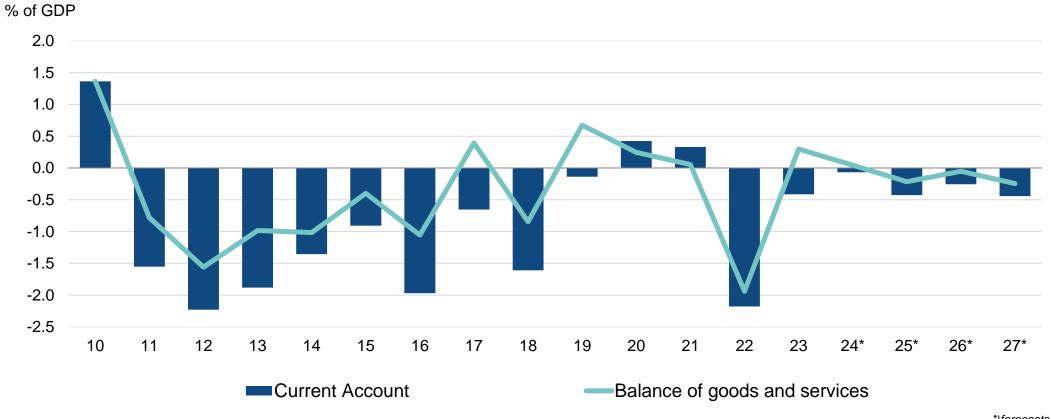
Hourly labour cost

% change from previous year



Improved price competitiveness has contributed to balancing the current account deficit

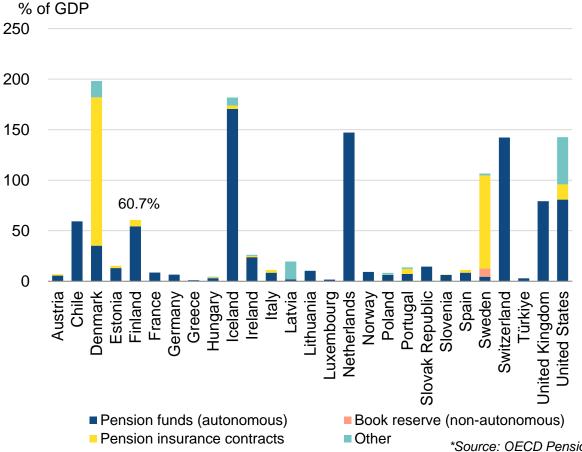
Current account



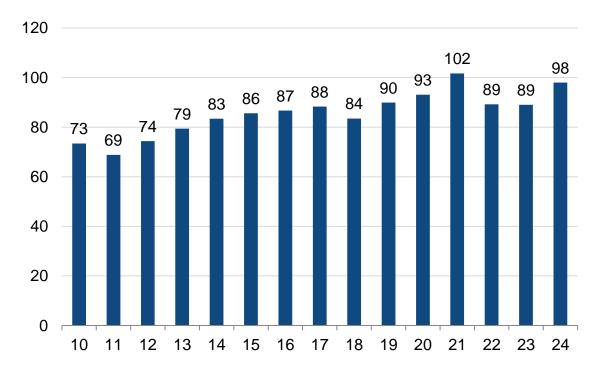


Earnings-related pension assets as % of GDP

Pensions assets 2023



Finland: Earnings-related pension assets



Source: Finnish Pension Alliance, Earnings related pension assets, including public sector pension assets

State Treasury

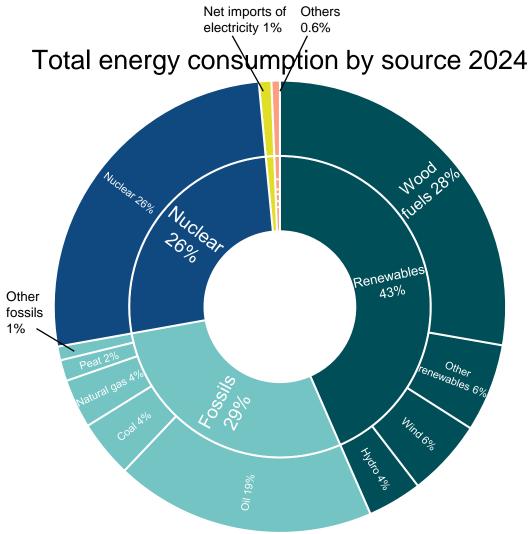
Republic of Finland

*Source: OECD Pension Indicators (Pension assets, excluding public sector pension assets)

% of GDP

Firmly on the path to green transition

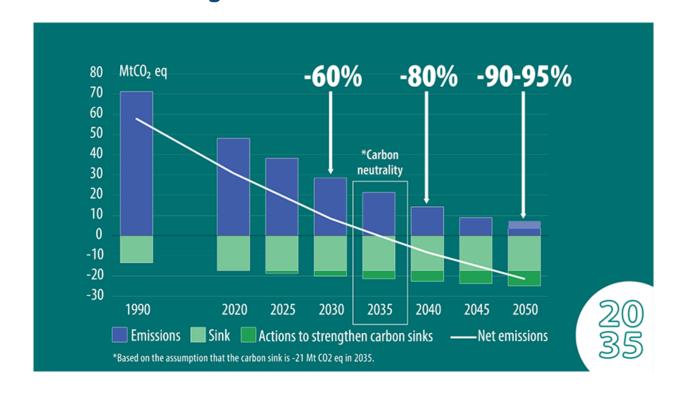
- In Finland, the share of renewables of the energy mix is at 43% the second highest in EU.
- Growth of nuclear, wind, and hydro power have accelerated Finland's energy transition.
- Consumption of fossil fuels decreased by 5% in 2024 compared to the previous year.
- Finland close to self-sufficiency in electricity production: domestic fossil-free production covered 95% of Finland's electricity demand in 2024.
- Olkiluoto 3 nuclear power plant, operational from April 2023, has increased Finland's self-sufficiency in energy significantly.





Finland's national target is net zero carbon emissions by 2035 Latest estimate: rate of emission red

Emissions reduction targets set in the Climate Change Act

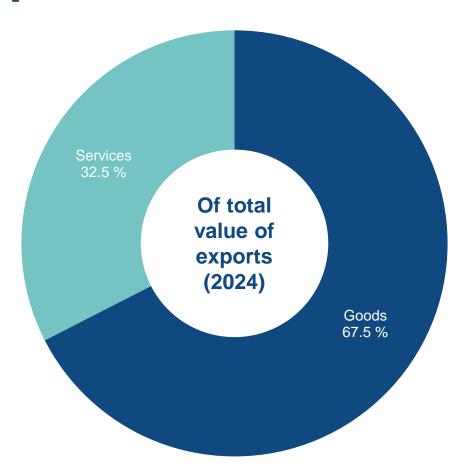


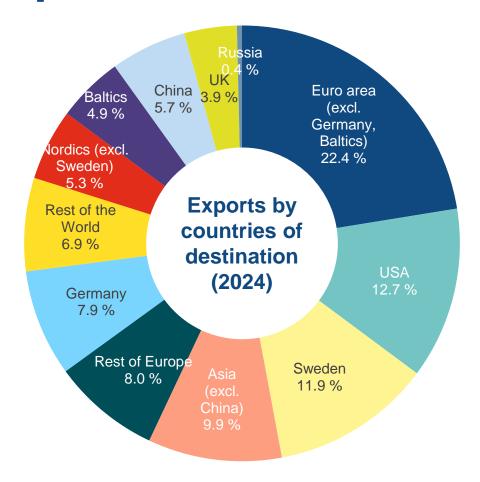
Latest estimate: rate of emission reductions in line with the 2030 target of climate act

- Finland's total emissions in 2023, 41.0 Mt Co2
 eq (excl. LULUCF), is 43% less than in 1990
- Over past five years, rate of GhG emission reductions has averaged around 6% a year
- GhG emissions have decreased fast in energy production, where the use of fossil fuels has been replaced by nuclear, hydro and wind power
- Most challenging: the land use sector, where additional measures are needed to strengthen carbon sinks
- See also: Finland's climate performance assessed against <u>ASCOR framework</u>



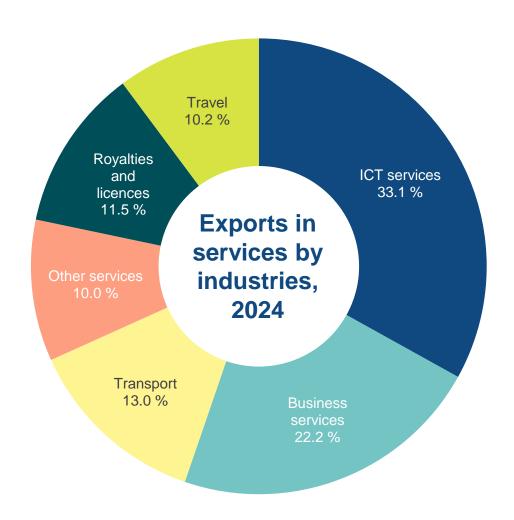
Exports account for 40% in relation to GDP – exports in services make up 1/3

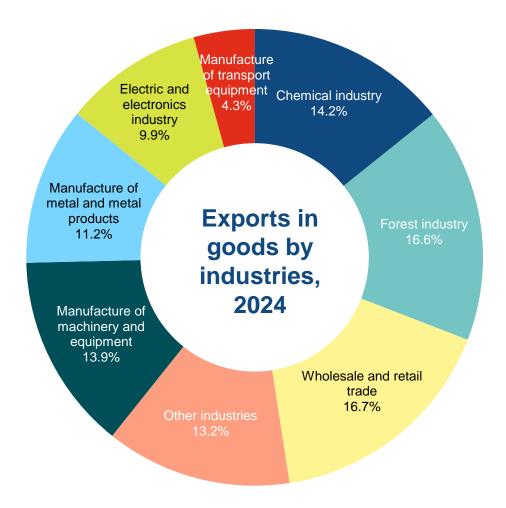






Finnish main exports in services and goods

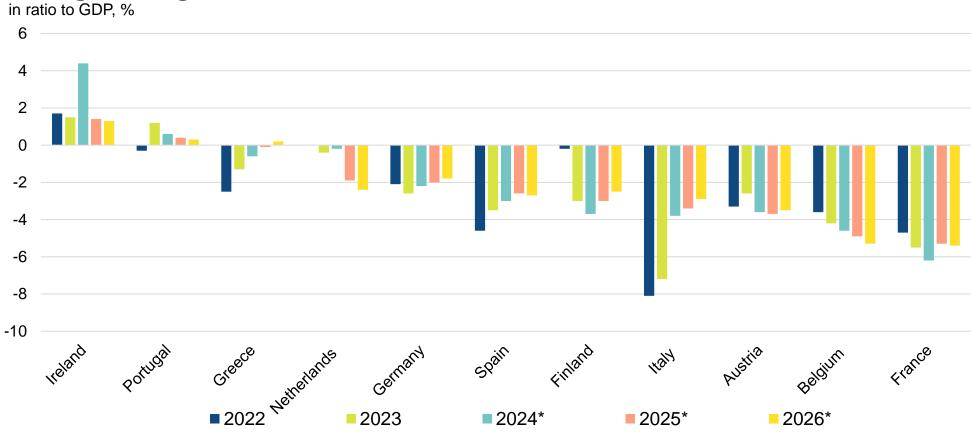






EMU general government financial balance

EMU general government financial balance

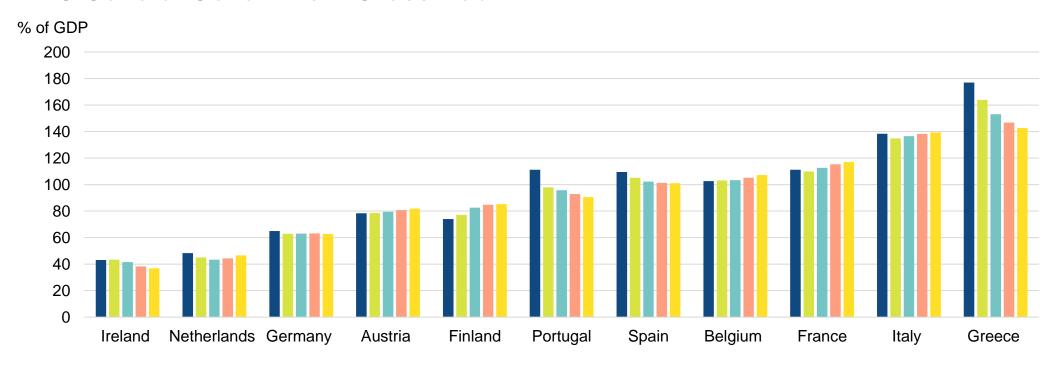


*)forecasts



The public debt-to-GDP ratio in Finland is below the EU average

EMU General Government Gross Debt





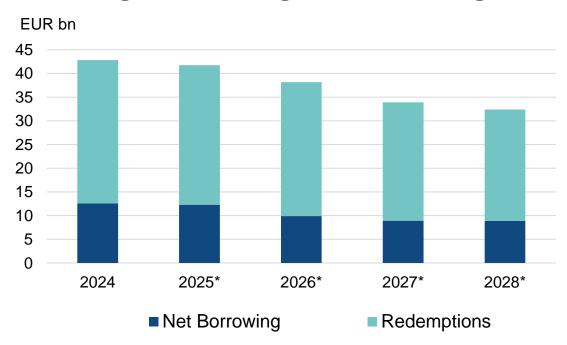


2 Funding

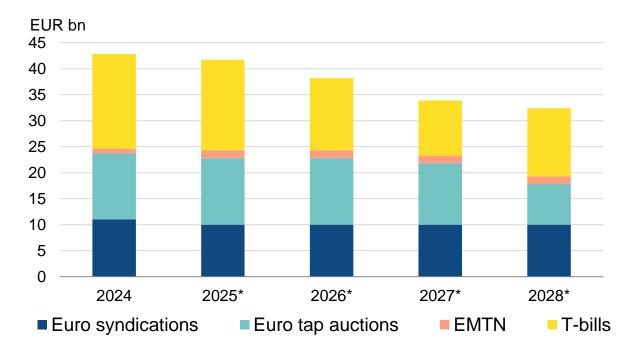


Central government gross borrowing estimate and projected funding instrument allocation

Central government gross borrowing



Projected funding instrument allocation



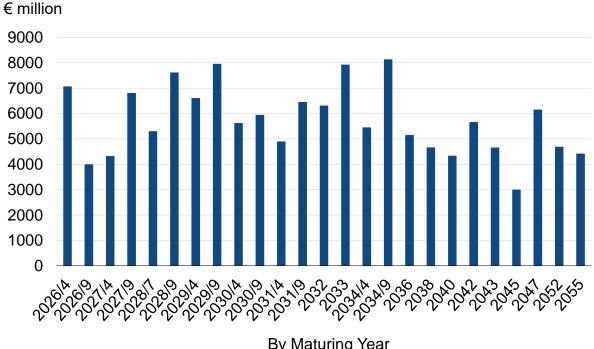


Funding strategy

"Maintaining a globally diversified investor base by geography and investor type"

- Euro benchmark bond curve to 30 years
- Three syndicated euro benchmark bonds per year complemented by tap auctions
- Liquidity in focus Primary Dealers have a quoting obligation.
- EMTN issuance complements euro benchmark bonds

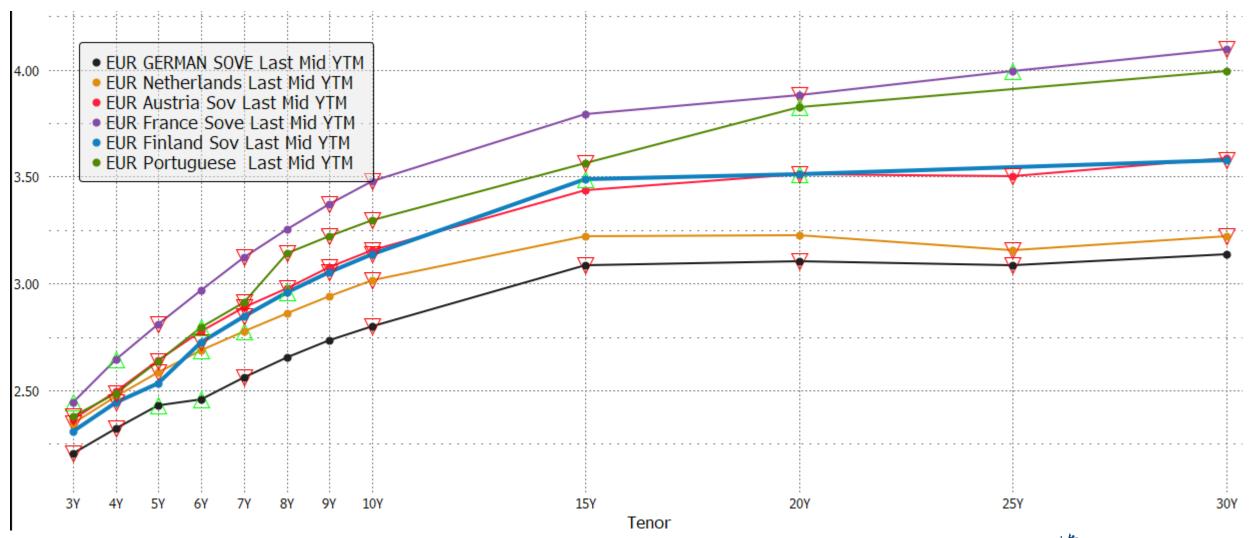
Benchmark bonds outstanding



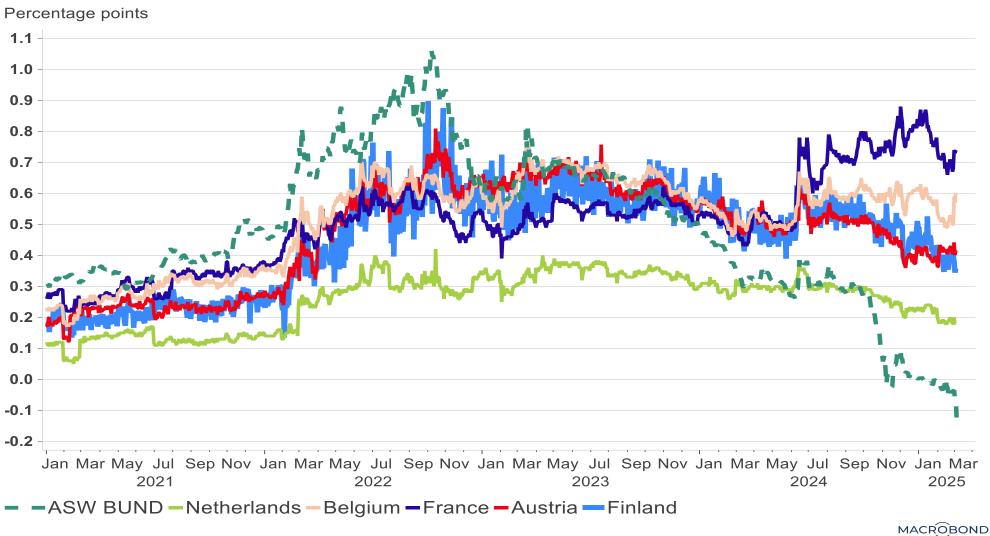
By Maturing Year



10-year yield curves, Finland and peers



10-year government bond yield spreads to Germany & ASW BUND

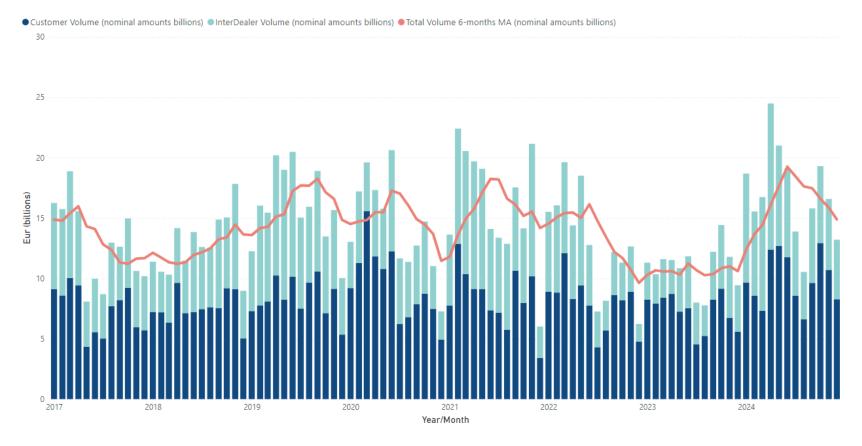




RFGB secondary market activity improved in 2024

Monthly secondary turnover (sales + purchases)

RFGB secondary market activity







Primary Dealers 2025

BofA Securities

Barclays

BNP Paribas

Citi

Crédit Agricole

Danske Bank

Deutsche Bank

Goldman Sachs

HSBC

J.P. Morgan

Nomura

Nordea

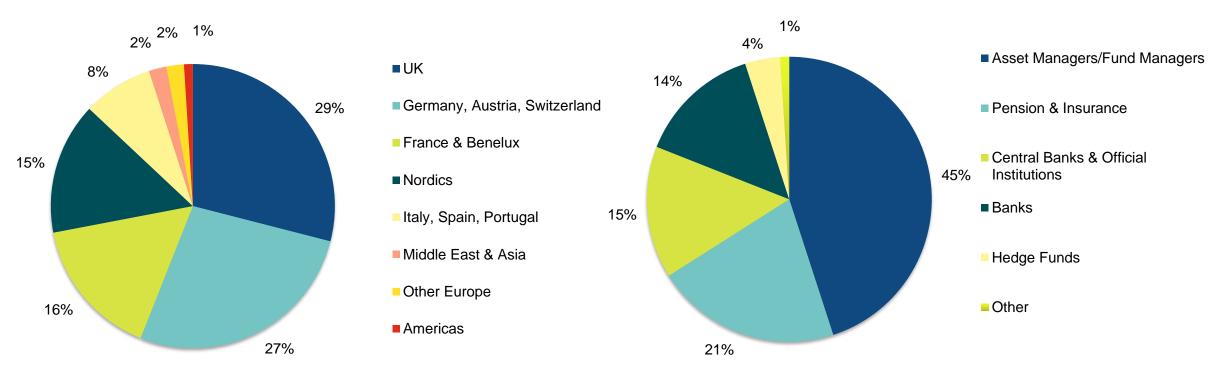
Société Générale



Investor base for RFGB 3.200% EUR 3bn due 15 April 2045

- Launched in January 2025
- Allocated to over 220 investors

Distribution of the bond by region

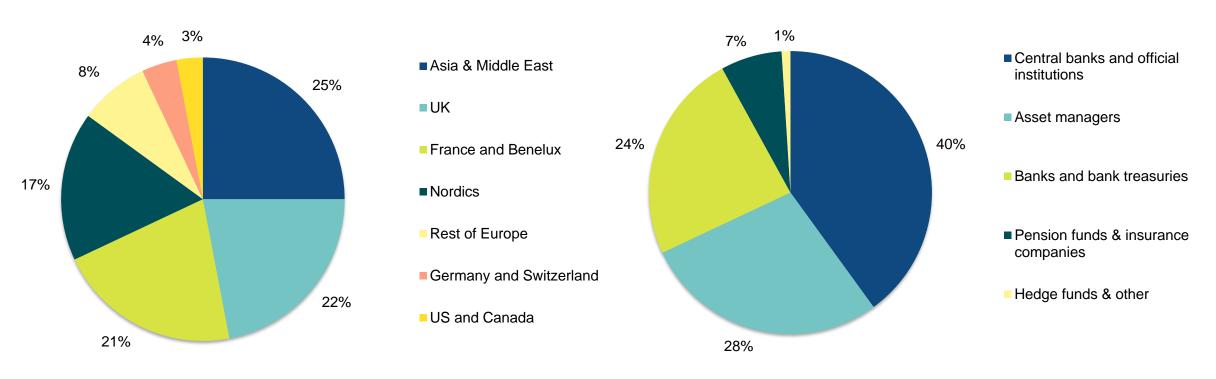




Investor base for RFGB 2.500% EUR 4bn due April 2030

- Launched in August 2024
- Allocated to circa 80 investors

Distribution of the bond by region

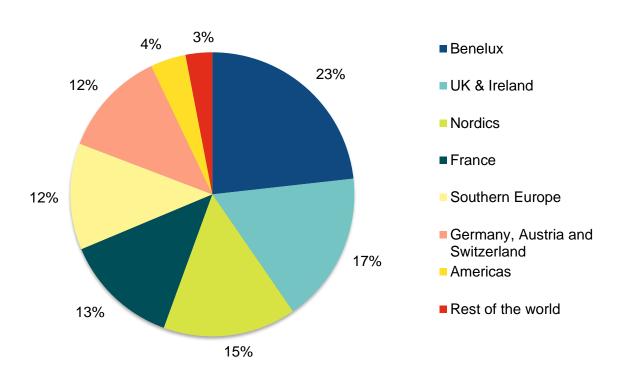


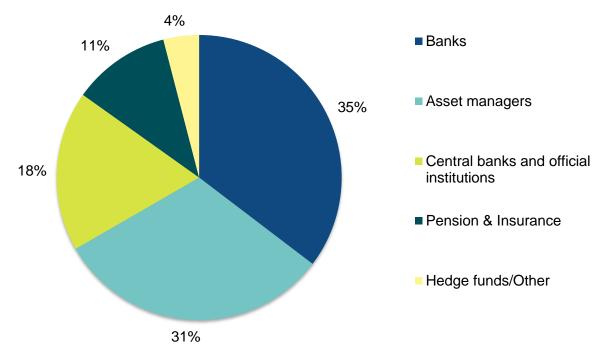


Investor base for RFGB 3% EUR 4bn due September 2034

- Launched in April 2024
- Allocated to over 160 investors

Distribution of the bond by region



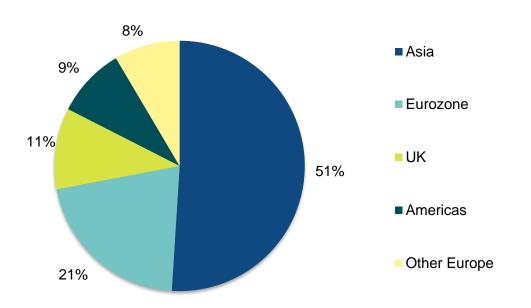


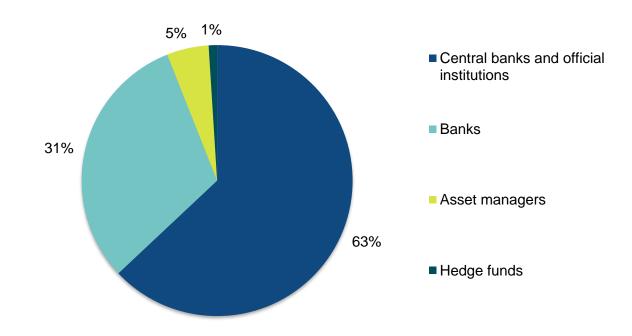


Investor base for FINL 4.375% USD 1bn due July 2034

- Launched in June 2024
- Previous syndicated emission in USD market in 2020

Distribution of the bond by region







3 Sustainability





Sustainability in Finland: current themes

- Finland is by many metrics a global forerunner in sustainability
- Finland ranks #1 progress in towards the <u>Sustainable Development Goals</u>
- Finland's net zero emissions goal is 2035
 - New Climate Change Act in 2022
 - Annual Climate Report tracks progress towards the target
- National Biodiversity strategy underway
- More on <u>Finland & ESG</u>



The Sustainable Development Goals (SDG) Index by UN

Rank	Country	Score					
1	Finland	86.35	Finland's progress on Sustainable Development Goals Source: Sustainable Development Report 2023				
2	Sweden	85.70					
3	Denmark	85.00	1 NO THE PROPERTY AND T				
4	Germany	83.45	7 APPORTUNE AND 8 RESIST WAR AND 9 AND PROJECTION MONITOR 10 AND PROJECTION 11 AND COMMANDERS 12 CONCUMPRISE 200 AND PROJECTION 11 AND COMMANDERS 12 CONCUMPRISE 200 AND PROJECTION 200				
5	France	82.76	7 GLIGH MENCH AND THE COMMANDER CHAPTER CH				
6	Austria	82.55	13 CHANGE AND THE BLUE WILLIAM				
7	Norway	82.23	Dashboards:				
8	Croatia	82.19	● SDG achieved ● Challenges remain ● Significant challenges remain ● Major challenges remain Trends: ↑On track or maintaining SDG achievement Moderately improving → Stagnating ↓ Decreasing				
9	UK	82.16	Ton tack of maintaining SDG achievement				
10	Poland	81.69					





Biodiversity in Finland

- New National Biodiversity Strategy and an action plan to 2030 currently underway
- The aim of the strategy is to halt the loss of biodiversity by 2030 and turn the trend towards recovery by 2035
- 74% of Finnish land area is forests
- Of the 48 000 species living in Finland,
 11,9% are evaluated threatened (2019)
- Changes in the forest environment is the most significant cause of threat to species



Disclaimer

NOT FOR DISTRIBUTION, DIRECTLY OR INDIRECTLY, IN OR INTO THE UNITED STATES

The information contained herein is not for publication or distribution, directly or indirectly, in or into the United States. These materials do not contain or constitute an offer of securities for sale, or the solicitation of an offer to purchase securities, in the United States. The securities referred to herein have not been and will not be registered under the United States Securities Act of 1933, as amended (the "Securities Act"), and may not be offered or sold in the United States absent registration under the Securities Act or pursuant to an available exemption from the registration requirements of the Securities Act. The Issuer has not registered and does not intend to register any portion of the offering in the United States or to conduct a public offering of any securities in the United States.

This presentation may include "forward-looking statements". Such statements contain the words "anticipate", "believe", "intend", "extimate", "expect", "will", "may", "project", "plan" and words of similar meaning. All statements included in this presentation other than statements of historical facts, including, without limitation, those regarding financial position, business strategy, plans and objectives of management for future operations (including development plans and objectives) are forward-looking statements. Such forward-looking statements involve known and unknown risks, uncertainties and other important factors that could cause actual results, performance or achievements to be materially different from future results, performance or achievements expressed or implied by such forward-looking statements. Such forward-looking statements are based on numerous assumptions regarding present and future economic or fiscal strategies and the relevant future economic environment. These forward-looking statements speak only as of the date of this presentation and the State Treasury of Finland expressly disclaims to the fullest extent permitted by law any obligation or undertaking to disseminate any updates or revisions to any forward-looking statements contained herein to reflect any change in expectations with regard thereto or any change in events, conditions or circumstances on which any such statement is based. Nothing in the foregoing is intended to or shall exclude any liability for, or remedy in respect of, fraudulent misrepresentation.

This material has been prepared based upon information that the State Treasury believes to be reliable. However, the State Treasury does not represent that this material is accurate, complete and up to date and accepts no liability if it is not. Opinions expressed are current opinions only as of the date indicated. Any historical price(s) or value(s) are also of the date indicated.







www.treasuryfinland.fi twitter.com/treasuryfinland

Bloomberg: STF

Contact information:

Visiting address: Sörnäisten rantatie 13, Helsinki

Mailing address: P.O. BOX 14, FI-00054 STATE TREASURY, FINLAND

Tel. +358 295 50 2000 (switchboard)

e-mail: firstname.lastname@statetreasury.fi